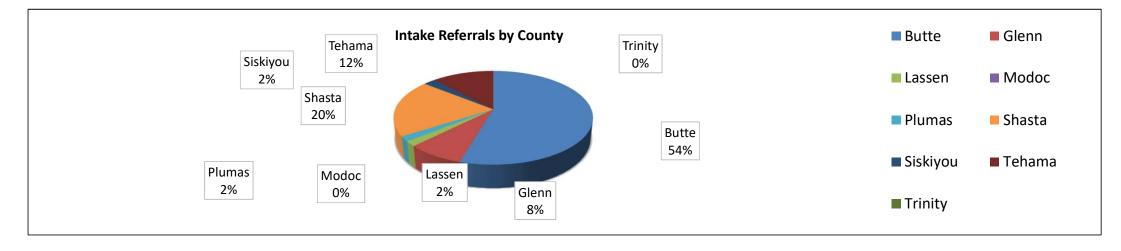
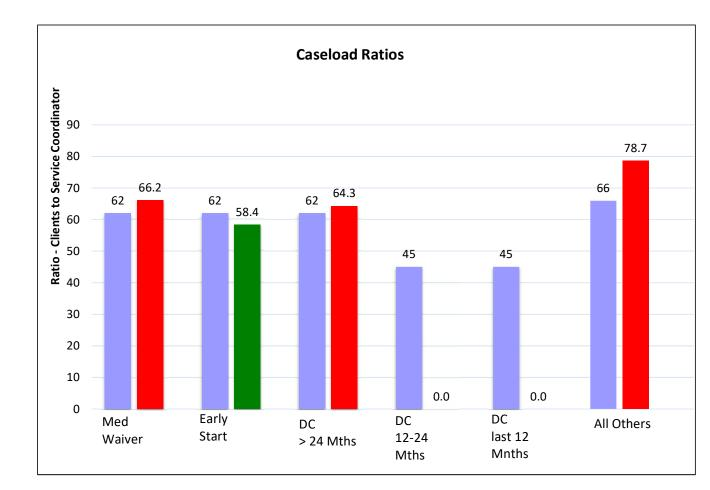
Intake Referrals

	Butte	Glenn	Lassen	Modoc	Plumas	Shasta	Siskiyou	Tehama	Trinity	Total
Parent	21	6	1		1					29
Relative	1									1
Medical/Dr/Hospital	9		1							10
Public Health Nurse										0
Educator/School	1									1
Self	2				1					3
Social Worker	3									3
Other Public Agency	4									4
Psychologist										0
FNRC Staff										0
Other	1									1
Early Intervention	54	8	1	0	1	35	4	21	0	124
Total	96	14	3	0	3	35	4	21	0	176
Percent	55%	8%	2%	0%	2%	20%	2%	12%	0%	100%

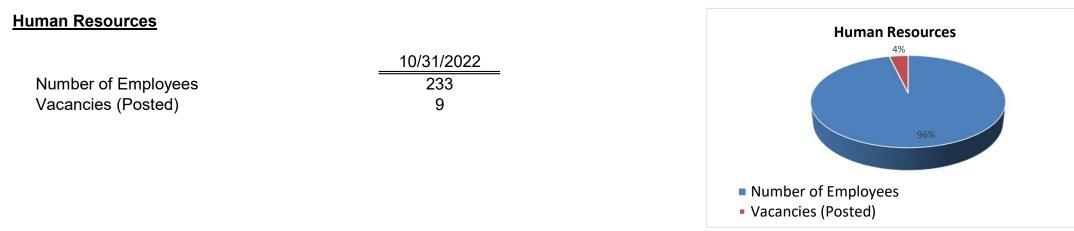


seload Ratios	
	10/31/2022
Medicaid Waiver required ratio	62
Actual	66.2
Age 3 and under required ratio	62
Actual	58.4
Clients moved from DC more than 24 months	62
Actual	64.3
Clients moved from DC between 12 and 24 months	45
Actual	0.0
Clients moved from DC within last 12 months	45
Actual	0.0
All Others required	66
Actual	78.7

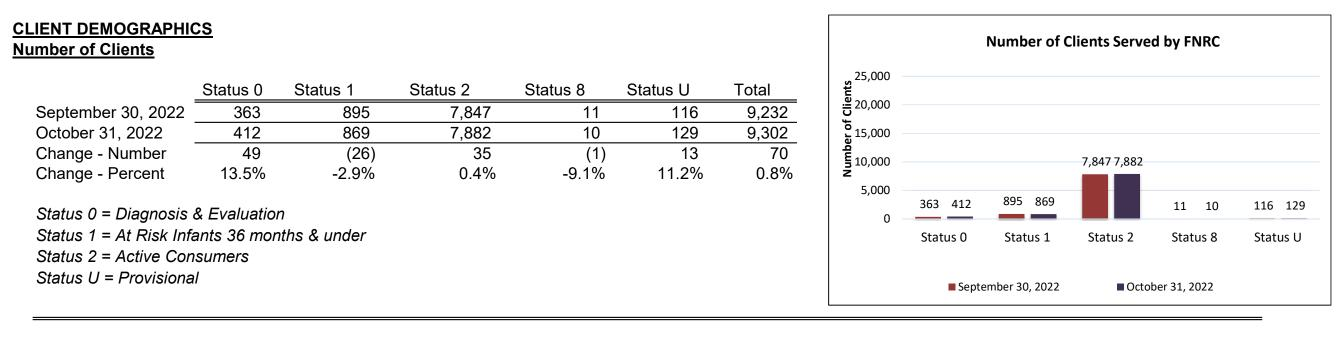
DC= Developmental Center



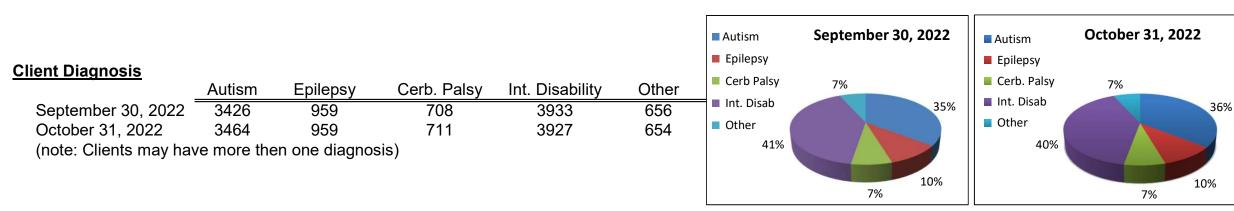
Legend		
	= Standard/Requirement/Budget/Goal	
	= Actual is better or Equal than Standard/Requirement/Budget/Goal	
	= Actual is worse than Standard/Requirement/Budget/Goal	
	= Actual is less than Standard/Requirement/Budget/Goal but may be ok	
	for the time of the fiscal year. Requires monitoring.	

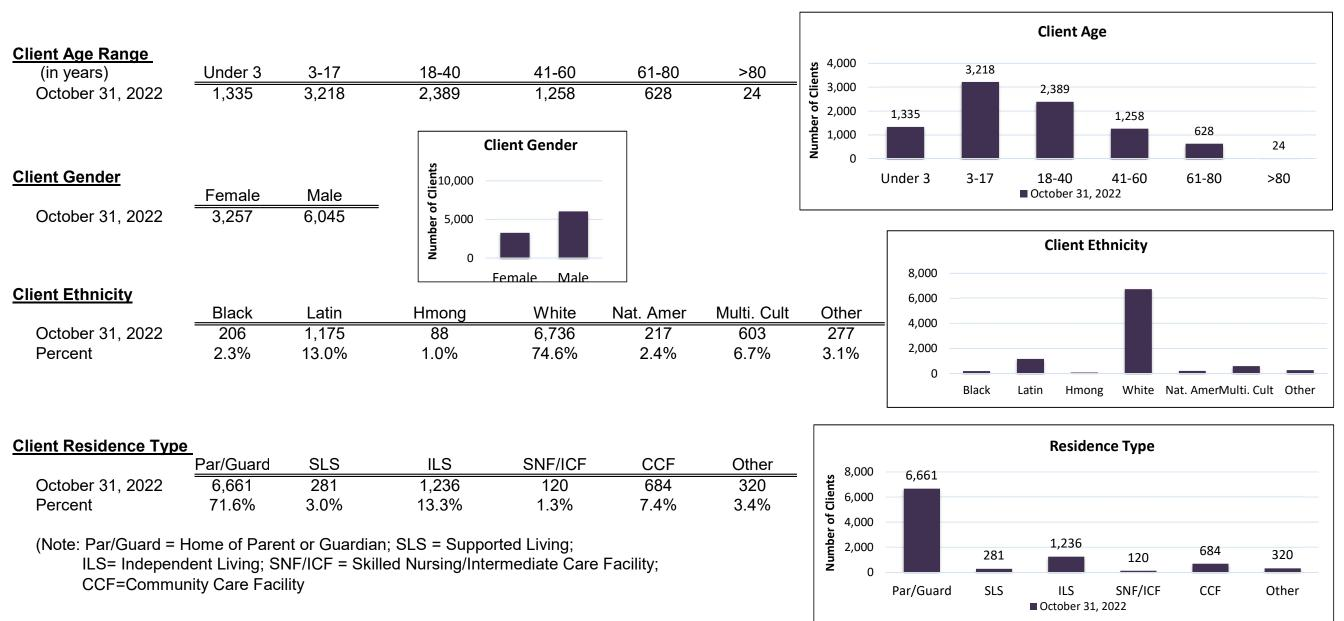


Fiscal (As of September 30, 2022)	Amount	Percent	100%	Purchase of Service	100% -	Operations
POS Budget, Non-CPP * POS Actual YTD, Non-CPP	\$251,497,485 \$45,915,103		%08 dget		ية 80%	
POS Actual YTD, Non-CPP Percent of Year Elapsed	\$45,915,105	25.0%	of Bue	Percent	of 5 60%	Percent of
Operations Budget, w/ CPP	\$27,097,333		40%	Year Elapsed	40% –	Year Elapsed
Operations Actual YTD, w/ CPP	\$7,429,267		<u>م</u> _{20%}		20% -	
Percent of Year Elapsed		25.0%	0%		0% -	



<u>Client Service Type</u>	Number of Clients					
Traditional	9212					
Self-Determination	92					





Clients by County by I	Residence						• ., _•					
October 31, 2022	Butte	Glenn	Lassen	Modoc	Plumas	Shasta	Siskiyou	Tehama	Trinity	Other	Total	Residence
Parent/Guardian	2521	384	156	52	110	2131	340	867	68	32		6661
SLS	113					111	20	35	1	1		281
ILS	581	32	38	15	19	352	78	107	11	3		1236
SNF/IC	41	2		2	1	73				1		120
CCF	131	19	15		2	389		127		1		684
Other	102	9	6	1	3	103	12	49		35		320
Total County	3,489	446	215	70	135	3,159	450	1,185	80	73		9,302
Percent	37.51%	4.79%	2.31%	0.75%	1.45%	33.96%	4.84%	12.74%	0.86%	0.78%		
<u>Clients by County</u>	Butte	Glenn	Lassen	Modoc	Plumas	Sh	asta	Siskiyou	Tehama	Trinity	Other	Total
October 31, 2022		446	215	70	135		159	450		80	73	
Percent	3,489 37.51%	440	2.31%	0.75%	1.45%		96%	4.84%	1,185 12.74%	0.86%	0.78%	9,302 100.00%
Client Language												
	English	Spanish	Miao (Hmong)	Mien	Laotian	Sign La	inguage	Other	Total			
October 31, 2022	8,733	434	46	13	6	1	5	55	9,302			
Percent	93.88%	4.67%	0.49%	0.14%	0.06%	0.1	6%	0.59%	100.00%			
Clients by County								Client Lang	guage			
Trinity Other 0.86% 0.78% Butte 37.51% Glenn 4.84% Shasta 33.96% Plumas Modoc 2.31%						Spanis 4.679		Miao (Hmo 0.49%	ng) Laotian 0.06%		0.5 English	ner 9%
	Pluillas		-1110000	<i>″</i> o							93.88%	
	1.45%		0.75%									